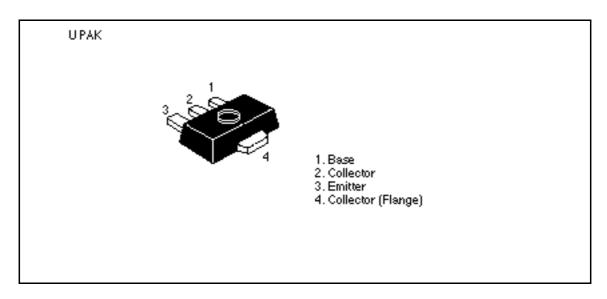
Silicon PNP Epitaxial

HITACHI

Application

- Low frequency power amplifier
- Complementary pair with 2SD1418

Outline





Absolute Maximum Ratings ($Ta = 25^{\circ}C$)

Item	Symbol	Ratings	Unit
Collector to base voltage	V_{CBO}	-120	V
Collector to emitter voltage	V_{CEO}	-80	V
Emitter to base voltage	V_{EBO}	- 5	V
Collector current	I _c	-1	А
Collector peak current	i _{C(peak)} *1	-2	А
Collector power dissipation	P _C *2	1	W
Junction temperature	Tj	150	°C
Storage temperature	Tstg	-55 to +150	°C

Notes: 1. PW 10 ms, Duty cycle 20%

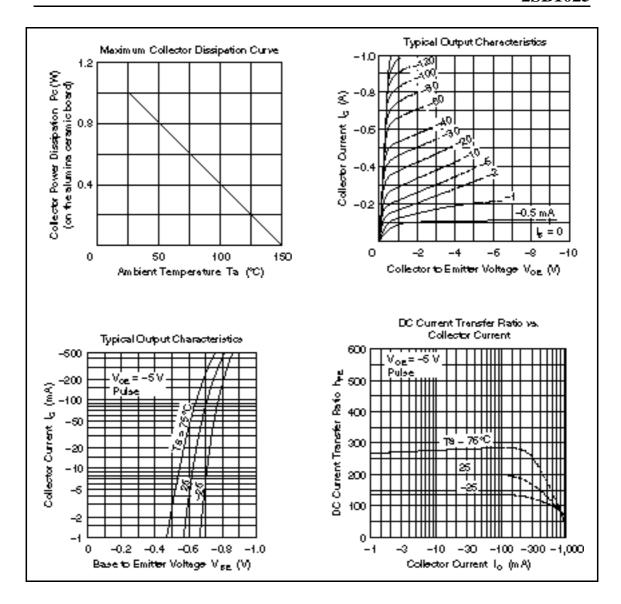
2. Value on the alumina ceramic board (12.5 \times 20 \times 0.7 mm)

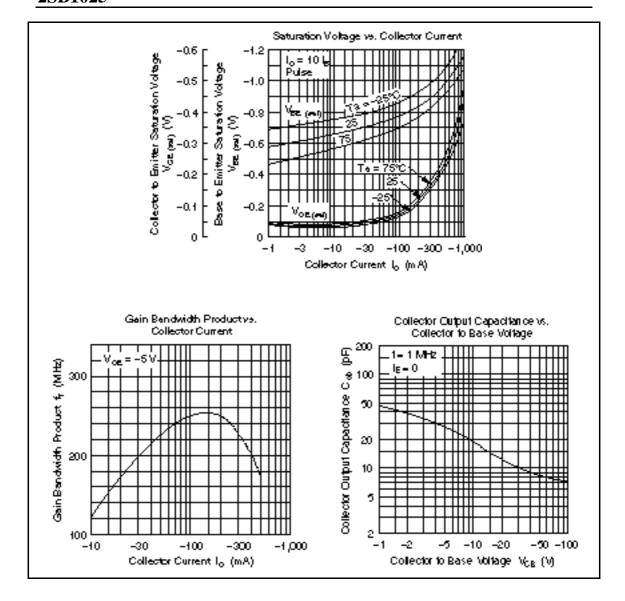
Electrical Characteristics ($Ta = 25^{\circ}C$)

Item	Symbol	Min	Тур	Max	Unit	Test conditions
Collector to base breakdown voltage	$V_{\text{(BR)CBO}}$	-120	_	_	V	$I_{c} = -10 \ \mu A, \ I_{E} = 0$
Collector to emitter breakdown voltage	$V_{(BR)CEO}$	-80	_	_	V	$I_C = -1 \text{ mA}, R_{BE} =$
Emitter to base breakdown voltage	$V_{\text{(BR)EBO}}$	- 5	_	_	V	$I_{E} = -10 \ \mu A, \ I_{C} = 0$
Collector cutoff current	I _{CBO}	_	_	-10	μΑ	$V_{CB} = -100 \text{ V}, I_{E} = 0$
DC current transfer ratio	h _{FE1} *1	60	_	320		$V_{CE} = -5 \text{ V}, I_{C} = -150 \text{ mA}$
	h _{FE2}	30	_	_		$V_{CE} = -5 \text{ V},$ $I_{C} = -500 \text{ mA (Pulse test)}$
Collector to emitter saturation voltage	$V_{\text{CE(sat)}}$	_	_	-1	V	$I_{\rm C} = -500 \text{ mA},$ $I_{\rm B} = -50 \text{ mA} \text{ (Pulse test)}$
Base to emitter voltage	V_{BE}	_	_	-0.9	V	$V_{CE} = -5 \text{ V}, I_{C} = -150 \text{ mA}$
Gain bandwidth product	f _T	_	140	_	MHz	$V_{CE} = -5 \text{ V}, I_{C} = -150 \text{ mA}$
Collector output capacitance	Cob	_	20	_	pF	$V_{CB} = -10 \text{ V}, I_{E} = 0,$ f = 1 MHz

Note: 1. The 2SB1025 is grouped by h_{FE1} as follows.

Mark	DH	DJ	DK
h _{FE1}	60 to 120	100 to 200	160 to 320





When using this document, keep the following in mind:

- 1. This document may, wholly or partially, be subject to change without notice.
- 2. All rights are reserved: No one is permitted to reproduce or duplicate, in any form, the whole or part of this document without Hitachi's permission.
- 3. Hitachi will not be held responsible for any damage to the user that may result from accidents or any other reasons during operation of the user's unit according to this document.
- 4. Circuitry and other examples described herein are meant merely to indicate the characteristics and performance of Hitachi's semiconductor products. Hitachi assumes no responsibility for any intellectual property claims or other problems that may result from applications based on the examples described herein.
- 5. No license is granted by implication or otherwise under any patents or other rights of any third party or Hitachi, Ltd.
- 6. MEDICAL APPLICATIONS: Hitachi's products are not authorized for use in MEDICAL APPLICATIONS without the written consent of the appropriate officer of Hitachi's sales company. Such use includes, but is not limited to, use in life support systems. Buyers of Hitachi's products are requested to notify the relevant Hitachi sales offices when planning to use the products in MEDICAL APPLICATIONS.

HITACHI

Hitachi, Ltd.
Semiconductor & IC Div.
Neppon Bidg., 2-5-2, Ohte-medii, Chiyode-ku, Tokyo 100, Jepen Tet Tokyo (03, 3270-2111
Fex. (03, 3270-5109

For further in formellion write to: Historii Americe, Ltd. Semiconductor & IC Dv. 2000 Sierre Point Pertwey Briebene, CA. 94005-1835 U.S.A. Tet 445-589-8300

Fax: 415-583-4207

Hitechi Burope GmbH
Bedronic Componente Group
Continentel Burope
Dornecher Streife 3
D-85622 Feldkirchen
München
Tet 089-9 94 80-0
Fex: 089-9 29 30 00

Hitachi Burope Ltd.
Bedronie Components Div.
Northern Burope Headquerters
Whitebrook Ferk
Lower Cook ham Road
Maidenhead
Berkshire SL68YA
United Kingdom
Tet 0628-885000
Fex 0628-778322

Hitechi Aeie Pte, Ltd 45 Collyer Quey \$20-00 Hitechi Tower Snappore 0404 Tet 535-2400 Fex: 535-4533

Hitachi Asia (Hong Kong) Ltd. Unit 705, North Towar, World Finance Centre, Herbour City, Centon Road Taim She Taul, Kowloon Hong Kong Tet 27350218 Fax: 27306074